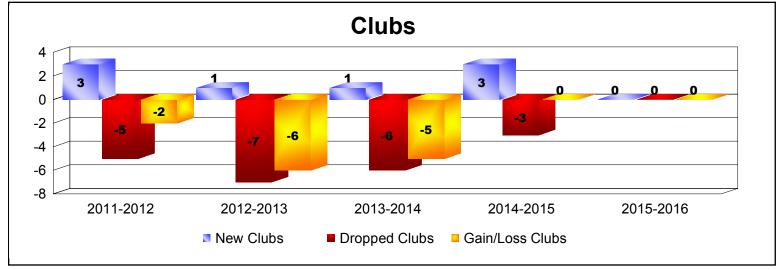
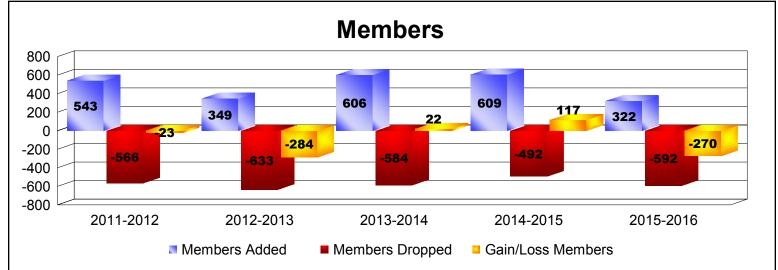
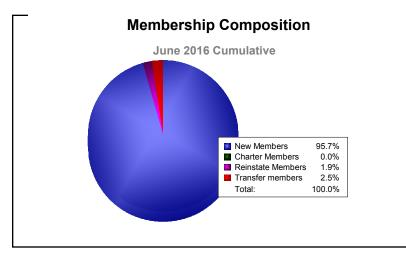
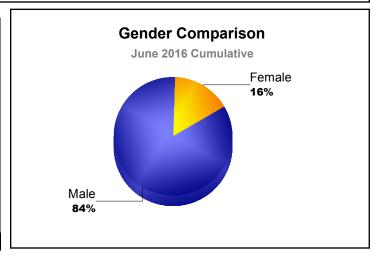
District 330 B As of June 2016 Cumulative

Year	New Clubs	Dropped Clubs	Gain/ Loss Clubs	New Members	Charter Members	Reinstate Members	Transfer Members	Total Member Added	Total Members Dropped	Gain/ Loss Members
2011-2012	3	-5	-2	426	84	20	13	543	-566	-23
2012-2013	1	-7	-6	293	37	7	12	349	-633	-284
2013-2014	1	-6	-5	532	22	4	48	606	-584	22
2014-2015	3	-3	0	491	101	4	13	609	-492	117
2015-2016	0	0	0	308	0	6	8	322	-592	-270
Average	2	-4	-3	410	49	8	19	486	-573	-88









MBR0065 Page 1 of 1 9/15/2016 10:43:42AM